

PHENOMENAL CREATIONS

800x1600mm



aboutUS

In an industry where some sellers focus on innovation, the other few choose to concentrate on variety, CREANZA has adopted a holistic strategy of encompassing all the attributes of the product. CREANZA epitomizes consumerfirst approach with an enduring combination of innovation, unique variety and quality.

Since its inception in 2011, CREANZA tiles, based at Morbi in Gujarat, is one of the pioneer and dominant manufacturers cum exporters of premium glazed vitrified tiles. CREANZA has state-of-the-art manufacturing facility with latest technology machinery imported from Italy, Spain and China. At CREANZA, we believe in providing superior quality and services, further strengthening our relationship with consumers.

In tandem with an increasing demand of vitrified tiles, we have an installed capacity of 55,000 sq.m./day of GVT, PGVT, WALL TILES and Double Charge tiles spread across a humongous 65 acres land. We have collaborated with the largest Italian conglomerate, Sacmi for its press technology and installed System digital printing machine, which helps us yield innovative tiles with stunning designs and excellent quality. We constantly emphasize on new product development catering the dynamic and unique taste of our consumers.

20Years of experience in ceramic industry

30+Export countries

300+ Dealers in INDIA

20m

Sq. mtrs. production per year 260,000

Sq. mtrs. land 300+

Passionate employees

The structure, technology and the entire setup at CREANZA is in sync with the contemporary times. Innovation, progress, commitment and perfection are the four fundamental pillars of the company. Core values of the CREANZA team is a combination of intelligence, skills, knowledge and dedication. The people working at CREANZA love to invent and reinvent while exploring new concepts with the help of our state-of-the-art technology and a positive attitude.

The unmatched technical brilliance of our manufacturing units and genuine efforts of the man power has led us to the path of growth and progress. Marching ahead on the bright path of achievement we are bringing a new thought process for the best results. Ideas for the future!



An exceptional Collection

CREANZA provides an extraordinary collection of tiles that are available in diverse designs. These tiles are crafted to perfection to provide the ultimate comfort and luxurious experience with their fine functionalities and high-end quality.





1600mm







High trenath

Maintenance Free

Ec Frier



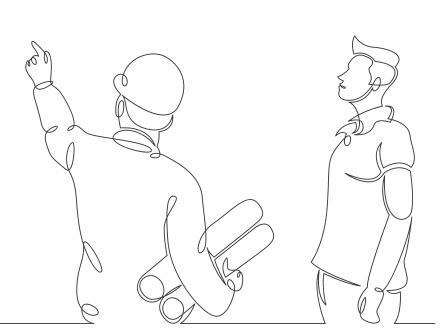




Random Designs

<0.08% water absorption

Chemic







Collection



High gloss
Black High Gloss
Glossy
Carving
Rustic
Rustic With Glossy Ink
Prismatic
Metallic
Matt




High Gloss






















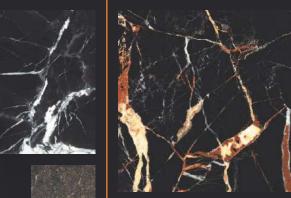









































































































































































































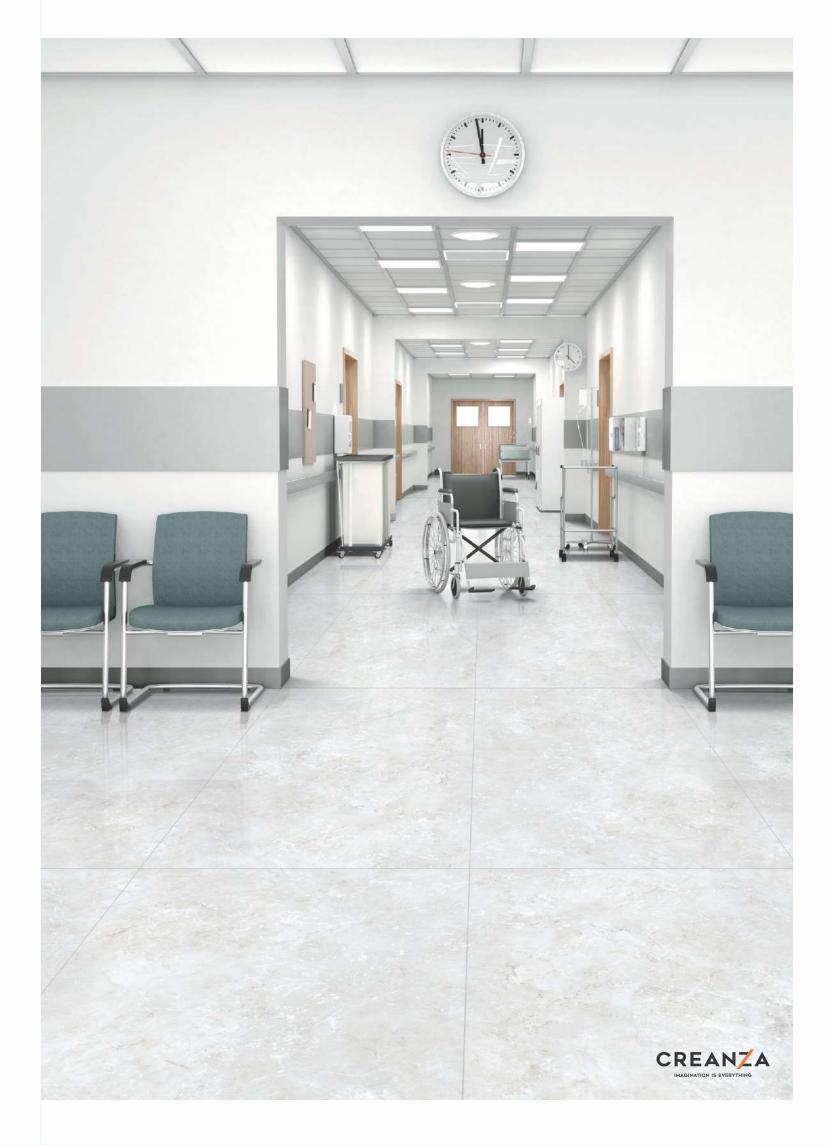
















































































































































































































































































































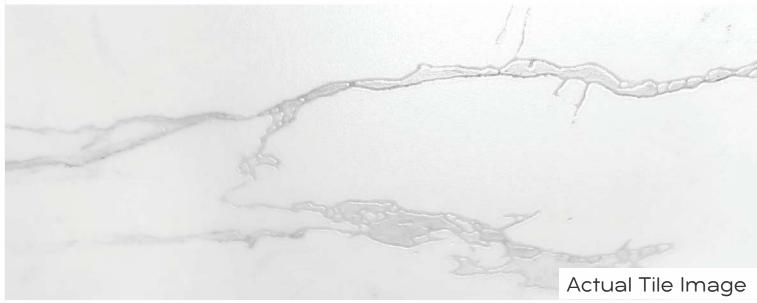
























































































































































































Carving Finish

800x1600mm

Colour Moods




Regal Davince Travertino Snow

Faces










Rustic








Regal Symphony Beige Faces 3





LASTRA
THE NEXT GEN SLAB

Colour Moods 800x1600mm


























Rustic With Glossy Ink FINISH



800x1600mm





Colour Moods






800x1600mm






























Regal Cloudy Metal Orange

Colour Moods

Faces









Regal Cloudy Azul Metal Faces 3

Colour Moods








































Instructions

Handling

For handling the slabs, as well as for cutting and laying, CREANZA recommends the use of a kit of devices designed especially for large sizes. To increase rigidity and limit twisting, use a system composed of parallel and transverse guides







Reinforced Trolley for slab tile

Cutting & Drilling

1. Side Cutting Process



1. Cutting Unit

2. Centre Cutting Process



1. Non Percussion Drill

3. Centre Drilling Process



1. Round Cut with Diamond Blade Drill

2. Cutting of Tile



2. Cut with Diamond Blade Angle Grinder



3. Refining Smooth Rough Edges With A Diamond Polishing Pad



3. Refining Smooth Rough Edges With A Diamond Polishing Pad

Laying & Levelling



1. Cement laying on Floor



2. Cement laying on Tile



3. Spacers + Leveller



4. Levelling Wedges



5. After Levelling Process leave it for 8-10 hrs.



6. Remove Wedges ones it Dry

Floor Installation

- 1. First spread the cement mixer onto the floor substrate
- 2. At the same time, Apply the cement mixer onto the back of the slab with a tile trowel.
- 3. The recommended cement mixer is must be spread over in one direction only.
- 4. Using a trowel and following the same direction as previously applied to the back of the slab
- 5. Being careful to maintain a minimum joint of 3mm.
- 6. Tap the slab with a rubber trowel for a complete fixing, ensuring the air is expelled. It is recommended to start from the centre of the slabs and then move towards the edges.
- 7. Complete the laying operations using a suitable sealant, while keeping at least a 3mm joint through the use of spacers
- 8. To make this task easier, use the special device for pulling over the slabs, available on the market
- 9. Levelling wedges at each linear metre of the slabs are recommended
- 10. After Levelling Process leave it for 8-10 hours Remove Wedges ones it Dry

Cleaning And Maintenance

Lastra products are non porous (due to their high quality raw materials, stringent production parameters and state of the art technology), hence any dust or deposited waste cannot penetrate the surface.

For most cases only a damp cloth is sufficient for cleaning.

Regular cleaning highlights the aesthetic features of the surface and gives it exceptional shine.

For highly aggressive cleaning caused by some common food and substances follow the table below.

TYPE OF STAIN	CHEMICAL PRODUCT	EXAMPLE
Grease	Alkaline - Solvent	Detergent
Oil	Solvent	Ammonia
lnk	Oxidant - Solvent	Alcohol
Rust	Acid	Hydraulic Acid
Lime	Acid	Descaling Products
Cement	Acid	Hydraulic Acid
Wine	Alkaline	Ammonia Or Bleach
Coffee	Alkaline - Solvent	Ammonia Or Bleach
Rubber	Solvent	Alcohol
Plaster	Acid	Hydraulic Acid
Candle Wax	Solvent	Alcohol
Blood	Oxidant	Bleach
Ice Cream	Alkaline	Detergent
Resin	Solvent	Alcohol
Fruit Juice	Oxidant	Bleach

Disclaimer: The aim of this manual is to offer helpful suggestions about handling and maintaining Lastra slabs. Due to nature of sintered ceramic material, it is highly advisable to consult an expert for these purposes. CREANZA cannot be held responsible for any damage resulting from using the information and suggestions contained in this technical manual.



Technical Specification of GVT

CHARACTERISTIC International Standards Group B1a- ISO 13006 Annx. G.		MEAN VALUE OF CREANZA	TEST METHOD
Deviation In Length ± 0.60%		± 0.10%	ISO-10545-2
Deviation In Thickness	± 5.00%	± 4.00%	ISO-10545-2
Straightness Of Sides	± 0.50%	± 0.10%	ISO-10545-2
Rectangularity	± 0.60%	± 0.10%	ISO-10545-2
Surface Flatness	± 0.50%	± 0.15%	ISO-10545-2
Surface Quality (%)	A minimum of 95% of the tiles shall be free from visible defects that would impair the appearance of a major area of tile	95% Free from Visible Defects	
Scratch Hardness of Surface (Moh's scale)	Min. 6	Min. 6	ISO-10545-2
Modulus of Rupture	> 35N/mm3	> 40N/mm²	ISO-10545-4
Breaking Strength	> 1300 N	> 1500 N	ISO-10545-4
Water Absorption	< 0.50%	< 0.08%	ISO-10545-3
Stain Resistance	Stain Resistant	Stain Resistant	ISO-10545-14
Chemical Resistance	No Damage	No Damage	ISO-10545-13
Thermal Expansion	< 9 x 10-6	< 7 x 10-6	ISO-10545-8
Moisture Expansion	Nil	Nil	ISO-10545-10
Thermal Shock Resistance	No Damage	No Damage	ISO-10545-9
Resistance to Surface Abrasion	Manufacturer to State Abrasion Class	PEI class 3-5	ISO-10545-7
Bulk Density	> 2.00	> 2.20	ISO-10545-3

Packing Detail

Products	Size	Pcs. / Box	Area / Box	Wt./Box
LAŚŢRA	800x1600mm	2 pcs.	2.56 sq. mtr.	

Note: Colour Shown are as accurate as the limitations of the printing process will allow. Prospective customers are advised to inspect a sample of the tile before ordering. Every effort has been made to ensure the accuracy of the information given. However, the company reserve the right to change the specifications without prior notice. Sometime variations in shade or size being inherent to ceramic industry may occur. Before fixing, we advise you to follow the fixing instructions on the cartons of the tiles as no responsibility can be accepted by the company once the tiles have been fixed.



COMMANDER VITRIFIED PVT. LTD.

8-A N.H., At. Sartanpar, Ta. Wankaner - 363 621, Dist. Morbi, Guiarat, INDIA

DELHI DISPLAY CENTRE:

A-131, Ground Floor, Sector-63 Noida - 201 301, Delhi, INDIA Cell : +91 95123 90035 Tele: +91 120 4273335

KOLKATA DISPLAY CENTRE:

109/1, Beliaghata Main Road, Opp. IDBG Hospital Main Gate, Kolkata - 700 010, West Bengal, INDIA

Cell: +91 95123 20048

BANGALORE DISPLAY CENTRE:

2nd Floor, Chhabria Square, 126, KH Road, Bangalore - 560 027, Karnataka, INDIA

Cell: +91 95123 90034

MUMBAI DISPLAY CENTRE:

1/12 Turakhia Park, M G Road, Opp. Swimming Pool, Near Corporation Bank, Kandivali(West), Mumbai - 400 067, Maharashtra, INDIA

Cell: +91 95123 90030

info@creanza.in +91 95123 20066

CREANZA.IN

For Sales Enquiry :

WEST ZONE MH / GOA GUJARAT MP / CG	+91 95123 90030 +91 95123 20056 +91 95123 20030
RAJASTHAN	+91 95123 20034
SOUTH ZONE KARNATAKA / TN KERALA TELANGANA / AP	+91 95123 90034 +91 95123 20057 +91 95123 20042
NORTH ZONE DELHI / HARYANA / PUNJAB / HP / J&K UP / UK	+91 95123 90035 +91 95123 20035
EAST ZONE	+91 95123 20048
EXPORT	+91 99251 41768 +91 95123 20044